Untethered Autonomous Soft Robotics

Zhiyong Xia, Tessa B. Van Volkenburg, Jennifer M. Boothby, Jarod C. Gagnon, Emil G. McDowell, Luke J. Currano, and Morgana M. Trexler

ABSTRACT

Liquid crystal elastomer (LCE)-based soft robots with reversible actuation could be beneficial for both Department of Defense and civilian applications, including in exploration of confined spaces, payload delivery, remote sensing and data collection, and small biomedical devices. In the work described in this article, we developed a first-principle model for designing high-work-capacity LCEs. Further, we built bilayer structures for actuation applications. We then built a Bluetooth-controlled soft robotic system and quantified its performance. The article also discusses the outlook for LCE-based soft robotics for Department of Defense applications.

Thermo-responsive liquid crystal elastomers (LCEs) have high potential for use in soft robotic applications as programmable, smart, phase-changing materials. These LCEs consist of two phases: a mesogenic liquid crystal phase and an elastomeric network. LCE alignment can be programmed by mechanical straining,¹ electric fields,² and magnetic fields,³ among others. Once alignment has been programmed, a final network crosslinking reaction is introduced to lock in the programmed strain leading to polymer chains in an oblate conformation. Upon the input of thermal energy, the aligned LCE network will change from an ordered liquid crystalline state to the unordered isotropic state.⁴ The result of this phase change is a macroscopic shape change in which the aligned chains contract along the orientation direction and expand perpendicular to the orientation direction.

Since Yakacki et al.⁵ developed a "simplified LCE synthesis" method using the thiol-Michael chemistry, there have been many reports on using LCEs as novel phase-changing materials for actuator applications.⁶ However, none of these LCE-based robotic systems have

been truly unterhered autonomous systems. In addition, these systems suffer from slow response kinetics. All these issues greatly limit the use of LCEs for unterhered robotics applications.

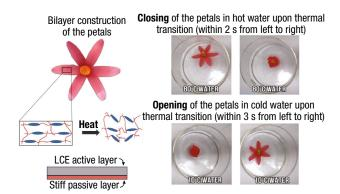


Figure 1. Bilayer structures made of LCE and silicone tape for demonstration of bending actuation in a flower shape. Conductive heat transfer to/from liquid enables rapid switching between open and closed state.




Figure 2. Bluetooth-controlled untethered soft robotic systems. Left, Snail robot with the printed circuit board (PCB) not encapsulated. Middle, The same system with the PCB fully encapsulated. Right, a close-up of leg construction. The controlling unit is encapsulated inside the white shell made by 3-D printing.

This work aims at developing an unterhered autonomous robot that uses LCE as an actuator for unique Department of Defense applications by leveraging APL's expertise in thiol-Michael chemistry and system design and optimization. Our overall effort comprised two steps: (1) LCE optimization and (2) LCE-enabled untethered soft robotic system development.

LCE OPTIMIZATION

We took a fundamental polymer physics approach, with a focus on investigating ways of improving the work capacity of LCEs. Based on ideal rubber theory and the first law of thermodynamics, we developed a first-principle model showing that the work capacity (W) of an LCE increases with increasing network stretchability (λ) but decreases with increasing specific heat (C_p) (Eq. 1).⁷ Using this relationship, we synthesized a series of LCEs with different compositions and determined that the experimentally measured work capacity correlated well with the model-predicted values. In addition, we developed LCEs with a maximum work capacity of 150 kJ/m³—an impressive value compared with the value of 50 kJ/m³ in published literature.⁸

$$\Delta W \propto \frac{1}{2} N \kappa T^2 \lambda_{max}^2 - C_p \Delta T \tag{1}$$

LCE-ENABLED UNTETHERED SOFT ROBOTIC SYSTEM DEVELOPMENT

To leverage the phase-changing behavior of LCEs, we fabricated bilayer structures (Figure 1) to achieve

simple bending upon thermal activation. These systems demonstrated quick shape change induced by thermal conduction.

Next, we designed and built an untethered soft robotic snail with LCE/Kapton bilayer films as actuators. The actuation was triggered via Bluetooth-controlled Joule heating of two stainless steel wires adhered to the surface of the LCE legs (Figure 2).⁹ Upon activation, the robotic snail was able to move a load of 55 g using two 4 cm × 1 cm LCE/Kapton bilayers.

Last, to overcome the intrinsically slow response of LCE, we developed a snapping robot based on a metastable, constrained bilayer design¹⁰ (Figure 3). Upon activation, a fast actuation (<2 s) was successfully achieved, resulting in jumping.

FUTURE OUTLOOK

The use of advanced, robust, soft materials in robot components or systems promises a significant leap in functionality approaching human-like capabilities. The field is popular, with fundamental research of bioinspired form factors (e.g., eel, octopus, jellyfish, spider, inchworm, and flowers) and novel actuation by various mechanisms (thermal, hydration, pressure, magnetic). However, the field is still in its infancy, with some progress being made but significant opportunities remaining. Often these systems lack appropriate onboard power, processing, and sensing such that they rely on tethers. Additionally, significant challenges remain with control theory, inverse kinematics of infinite-degree-of-freedom constructs, appropriate accuracy/repeatability, and durability in complex environments.



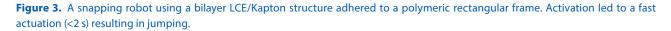




Figure 4. The robosnake. The vision for a soft, untethered robosnake integrates a variety of technologies and can be used for both Department of Defense and civilian applications.

By leveraging APL's expertise and capabilities in novel materials and manufacturing, sensing, novel power sources, controls, and artificial intelligence and robotics, complex unterhered soft robotic systems such as the robosnake (Figure 4) can be realized. By advancing and integrating the component-level capabilities, we can take the first step toward enabling the vision of soft, silent, unterhered robot fleets. Additionally, this technology can lead to exquisite manipulation such as soft touch for classic robot systems, most certainly bringing new capabilities to the warfighter.

REFERENCES

 ¹F. Bergmann, H. Finkelmann, V. Percec, and M. Zhao, "Liquidcrystalline main-chain elastomers," *Macromol. Rapid Commun.*, vol. 18, no. 5, pp. 353–360, 1997, https://doi.org/10.1002/marc.1997.030180501.
²E. M. Terentjev, M. Warner, and P. Bladon, "Orientation of nematic elastomers and gels by electric fields," *J. Phys. II France*, vol. 4, no. 4,

pp. 667–676, 1994, https://doi.org/10.1051/jp2:1994154. ³A. Buguin, M. H. Li, P. Silberzan, B. Ladoux, and P. Keller, "Micro-

A. Buguin, M. H. LI, F. Suberzan, B. Ladoux, and F. Kener, Microactuators: When artificial muscles made of nematic liquid crystal elastomers meet soft lithography," J. Am. Chem. Soc., vol. 128, no. 4, pp. 1088–1089, 2006, https://doi.org/10.1021/ja0575070.

- ⁴M. O. Saed, R. H. Volpe, N. A. Traugutt, R. Visvanathan, N. A. Clark, and C. M. Yakacki, "High strain actuation liquid crystal elastomers via modulation of mesophase structure" *Soft Matter*, vol. 13, pp. 7537– 7547, 2017, https://doi.org/10.1039/C7SM01380A.
- ⁵C. N. Yakacki, M. Saed, D. P. Nair, T. Gong, S. M. Reed, and C. N. Bowman, "Tailorable and programmable liquid-crystalline elastomers using a two-stage thiol-acrylate reaction," RSC Adv., vol. 25, no. 5, pp. 18997–19001, 2015, https://doi.org/10.1039/ C5RA01039J.
- ⁶D. Liu and D. J. Broer, "Liquid crystal polymer networks: Preparation, properties, and applications of films with patterned molecular alignment," *Langmuir*, vol. 30, no. 45, pp. 13499–13509, 2014, https://doi.org/10.1021/la500454d.
- ⁷J. Boothby, T. VanVolkenburg, N. Le, K. Ohiri, M. Hagedon, and Z. Xia, "Effects of network structure on the mechanical and thermal responses of liquid crystal elastomers," *Multifunct. Mat.*, vol., 3, no. 1, pp. 015002, pp. 1–9, 2020, https://doi.org/10.1088/2399-7532/ab6d1e.
- ⁸S. Rich, R. J. Wood, and C. Majidi, "Untethered soft robotics," Nat. Electron., vol. 1, pp. 102–112, 2018, https://doi.org/10.1038/s41928-018-0024-1.
- ⁹J. M. Boothby, J. C. Gagnon, E. McDowell, T. Van Volkenburg, L. Currano, and Z. Xia, "An untethered soft robot based on liquid crystal elastomers" *Soft Robot.*, online ahead of print Jan. 8, 2021, http://doi.org/10.1089/soro.2020.0135.
- ¹⁰J. Beharic, T. M. Lucas, and C. K. Harnett, "Analysis of a compressed bistable buckled beam on a flexible support," *J. Appl. Mech.*, vol. 81, no. 8, 081011, pp. 1–5, 2014, https://doi.org/10.1115/1.4027463.



Zhiyong Xia, Research and Exploratory Development Department, Johns Hopkins University Applied Physics Laboratory, Laurel, MD

Zhiyong Xia is a project manager and the group chief scientist in APL's Research and Exploratory Development Department. He has a PhD in mechanical engineering from

Texas A&M University. Dr. Xia has extensive experience in polymers, clean water, and novel stimuli responsive materials for sensors, transparent armor, and expeditionary applications, with 12 US patents, 35 US Patent and Trademark Office filings, and more than 80 technical papers published in peerreviewed journals and conference proceedings. He also holds a joint appointment of associate research professor at the Johns Hopkins University Whiting School of Engineering. Dr. Xia was the recipient of APL's 2016 Invention of the Year Award, the British Petroleum (BP) 2010 Global Helios Innovation Award, and the 2010 Best Paper Award of the Society of Plastics Engineers. His email address is zhiyong.xia@jhuapl.edu.



Tessa B. Van Volkenburg, Research and Exploratory Development Department, Johns Hopkins University Applied Physics Laboratory, Laurel, MD

Tessa B. Van Volkenburg is a materials engineer in APL's Research and Exploratory Development Department. She has a BS in chemical engineering from

Oregon State University and an MS in chemical and biomolecular engineering from Johns Hopkins University. As part of the Materials Research Group, Tessa's primary role is to synthesize new polymeric systems and evaluate their performance. Her projects include research into stimuli-responsive polymers, biocompatible hydrogel inks, and microfluidic chromatographic separations. Her email address is tessa. vanvolkenburg@jhuapl.edu.



Jennifer M. Boothby, Research and Exploratory Development Department, Johns Hopkins University Applied Physics Laboratory, Laurel, MD

Jennifer M. Boothby is a postdoc polymer chemist in APL's Research and Exploratory Development Department. She has a BS in biomedical engineering from the

Georgia Institute of Technology and an MS and a PhD in biomedical engineering from the University of Texas at Dallas. She is experienced in responsive polymer formulation and characterization, with significant experience in liquid crystal polymers and hydrogels. She has past experience with evaluating polymer biocompatibility for implantable devices, mechanical and optical characterization, and 3-D printing. Her email address is jenny.boothby@jhuapl.edu.



Jarod C. Gagnon, Research and Exploratory Development Department, Johns Hopkins University Applied Physics Laboratory, Laurel, MD

Jarod C. Gagnon is a materials research scientist in APL's Research and Exploratory Development Department. He has a BS in ceramic engineering from Alfred Univer-

sity and a PhD in materials science and engineering from Pennsylvania State University (Penn State). Jarod has over 10 years of experience in semiconductor crystal growth via gas-phase reactions. His research interests include novel methods of materials synthesis, fabrication, and device testing for a variety of applications including power electronics, photovoltaics, and other methods of energy harvesting and storage. He currently leads research efforts focused on additive manufacturing of single-crystal compound semiconductors in the III-nitride family of materials. His email address is jarod.gagnon@jhuapl.edu.

> **Emil G. McDowell,** Research and Exploratory Development Department, Johns Hopkins University Applied Physics Laboratory, Laurel, MD

Emil G. McDowell is a member of the Associate Professional Staff in APL's Research and Exploratory Development Department. He has a BS in electrical

engineering from Portland State University. His email address is emil.mcdowell@jhuapl.edu.



Luke J. Currano, Research and Exploratory Development Department, Johns Hopkins University Applied Physics Laboratory, Laurel, MD

Luke J. Currano is a senior microelectromechanical systems (MEMS) engineer in APL's Research and Exploratory Development Department. He has a PhD in

mechanical engineering from the University of Maryland. Dr. Currano has extensive hands-on microfabrication experience in areas including lithography, wet and dry etching, metal deposition, and dielectric and piezoelectric deposition. He also has extensive experience in characterization of films and devices as well as device packaging and MEMS device design and modeling. His email address is luke.currano@jhuapl.edu.



Morgana M. Trexler, Research and Exploratory Development Department, Johns Hopkins University Applied Physics Laboratory, Laurel, MD

Morgana M. Trexler is a program manager in APL's Research and Exploratory Development Department. She has a BS in materials science and engineering from

Carnegie Mellon University and an MS and a PhD in materials science and engineering from the Georgia Institute of Technology. She leads a diverse and expanding portfolio of research projects in the Science of Extreme and Multifunctional Materials Program and previously served as the supervisor of REDD's Multifunctional Materials and Nanostructures Group. Dr. Trexler is APL's first-ever female Master Inventor; is a Hopkins Extreme Materials Institute (HEMI) Fellow; serves on the Maryland Science Center's Science Council; and was a recipient of Georgia Tech's 2015 Council of Outstanding Young Engineering Alumni Award, Maryland Science Center's 2014 Young Engineer Award, APL's 2010 Invention of the Year Award, and Georgia Tech's 2009 Luther Long Memorial Award in Engineering Mechanics. Her email address is morgana. trexler@jhuapl.edu.

460